## Mitigating Commodity Loss

### TOPS/FSN Network

Asia Regional Knowledge Sharing Meeting

March 3 - 5, 2015

Dhaka, Bangladesh









### Categories & Type of Losses

#### • External Losses

Food is under the custody of third party (Donor/supplier)

☐ Marine Loss

#### Internal Losses

Food is under the custody of third party (Awardees)

- ☐ Port Loss
- ☐ Transit Loss
- ☐ Warehouse Loss
- ☐ Distribution Loss







### **Importation**

• Importation for Nobo Jibon During 2010 - 2014

Fiscal Year	Monetization (NMT)	Direct Distribution (NMT)
FY10	16,810	1,248
FY11	7,010	7,158
FY12	9,601	7,371
FY13	9,621	6,318
FY14	9,512	2,137
TOTAL	52,554	24,232

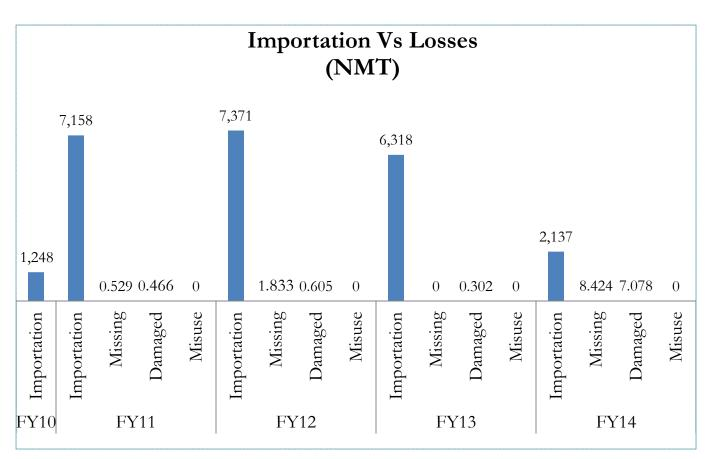






### Importation Vs Losses

Fiscal Year	Status	NMT
FY10	Importation	1,248
	Importation	7,158
FY11	Missing	0.529
1.111	Damaged	0.466
	Misuse	-
	Importation	7,371
FY12	Missing	1.833
1112	Damaged	0.605
	Misuse	-
	Importation	6,318
FY13	Missing	-
1,113	Damaged	0.302
	Misuse	-
	Importation	2,137
FY14	Missing	8.424
1.114	Damaged	7.078
	Misuse	-



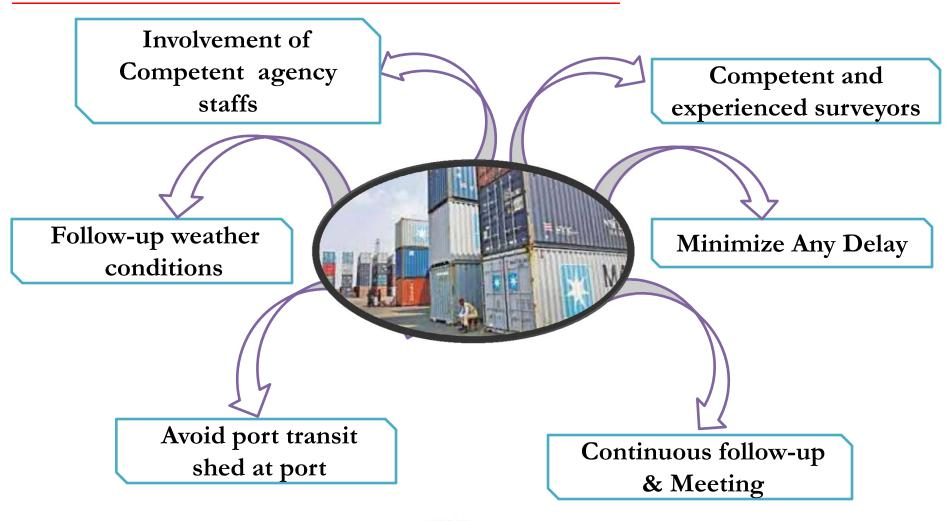
Direct Distribution (2010 – 2014)







### Mitigation of Losses – Port Loss

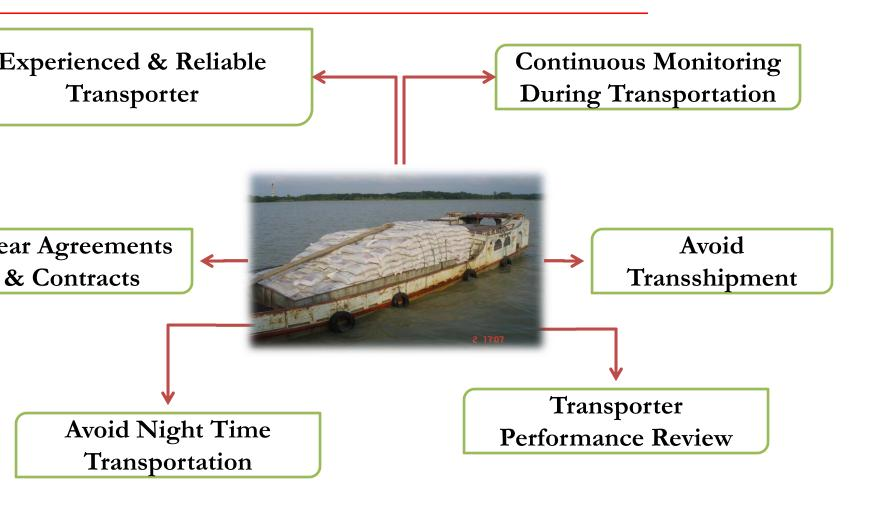








### igation of Losses – Transit Loss



### imple: Transit Loss & Measures





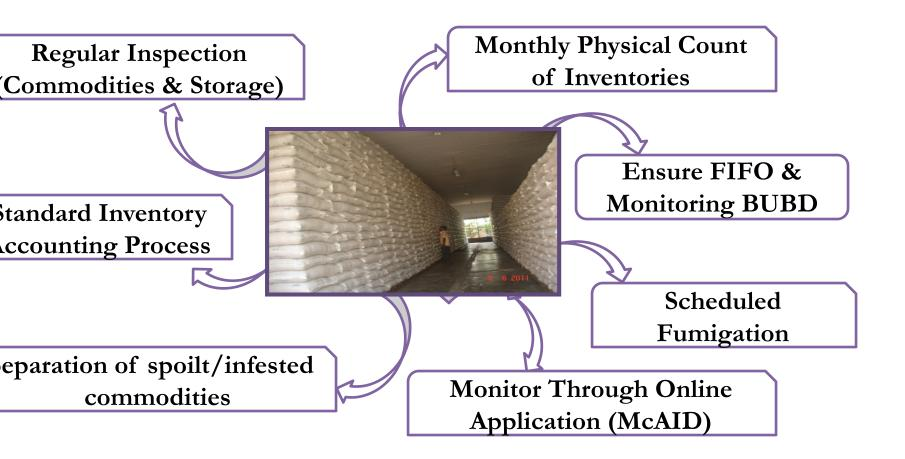
According to CFR 211.9(f), loss status reported to USAID







### igation of Losses - Warehouse Loss



### igation of Losses – Distribution Loss



Evidence & Service Receipt Based
Distribution

End Use Check Through M&E Team

Monitor Distribution Burn Rates

Involvement of Competent Staff at FDP

Involvement of Food Distribution Committee (FDC)

Monitor & Control Through Online Application (McAID)



### rnal Control - Mitigating Losses

#### lobo Jibon





#### PAZILLA DISTRIBUTION & DELIVERY PLAN

strict: Barisal Upazilla: Barisal Sadar

14-November-2014 Program: MCHN

very	Distributn	OrgN	3taff	Union	FDP Name		MCHN Service Type			MCHN Commodity								
ate	Date						Service	Type		Total	W	neat	P	eas	Veg	Oil	Total	
						PW	LM	CU2	CA2	Ration	Unit	Kgs	Unit	Kgs	Unit	Kgs	NMT	
w-2014	22-Nov-2014	CODEC	Layla Talukder	Charbaria	Charbaria UPO, Mahabazpur	9	51	203	0	263	16.335	816.750	2.907	145.350	4.396	96.900	1.0590	
w-2014	22-Nov-2014	CODEC	Sanjeeb Kumar Roy	Charbana	Uttar Lamchari Govt. Primary School,	2	38	135	0	175	10.875	543.750	1.935	96.750	2.926	64.500	0.7050	

### Delegate different authorities level to verify the accuracy and consistency of data included in distribution plan

Nov-2014	11-Nov-2014	CODEC	Kameun nahar	Tungbaria	Patang High School	10	46	177	0	233	14.685	734.250	2.601	130.050	3.933	86.700	0.9510
Nov-2014	20-Nov-2014	CODEC	Kamrun nahar	Tungibaria	Badiullah Govt. Primay School.	19	34	95	0	148	10.635	531.750	1.809	90.450	2.735	60.300	0.6825
Nov-2014	18-Nov-2014	CODBC	Layla Talukder	Shyastabad	Shayestabad UP Office, Shayestabad Bazar	22	95	248	0	365	25.200	1,260.000	4.338	216.900	6.559	144.600	1.6215
Nov-2014	19-Nov-2014	CODEC	Sanjeeb Kumar Roy	Shyastabad	Syed Kowsar Hossain Churamon Reg. PS	7	57	118	0	182	12.990	649.500	2.214	110.700	3.348	73.800	0.8340
Nov-2014	18-Nov-2014	CODEC	Kameun nahar	Shyastabad	Kamarpara Govt. Primary School	8	39	92	0	139	9.780	489.000	1.674	83.700	2.531	55.800	0.6285
Nov-2014	19-Nov-2014	CODEC	Layla Talukder	Shyastabad	Chapiladi Govt. Primary School	1	16	34	0	51	3.570	178.500	0.612	30.600	0.925	20.400	0.2295

konnunnahaz

dity Accounting & Logistics

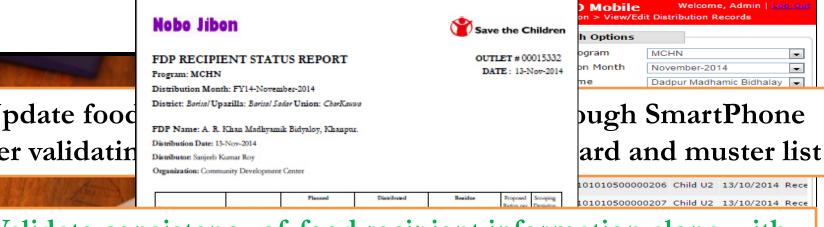
Reviewed By A.N.M. Wahid

Approved By S.W Faisal Ahmed Manager-MCHN

Print by: Admin Print from: \\FSMIS-DB\

D [ DISTRIBUTION & DELIVERY PLAN-FY14-November-2014-MCHN ]

### rnal Control - Mitigating Losses



Validate consistency of food recipient information along with recipient status in muster list from different authorities level



### rnal Control - Loss Monitoring

#### 

# vestigate (for) any pending loss through Monthly Status Report (MSR) and complete loss reporting accordingly

	A 200 V 700 C	0.000 (0.000 A)		1000000				177777
Dispatched to Other SC WHs.	0.000	0.0000	0.000	0.0000	0.000	0.0000	0.000	0.0000
D.3 Dispatched To Other Destination.	0.160	0.0060	0.080	0.0040	0.000	0.0000	0.000	0.0000
D.4 Dispatched To Other as Per Distribution Plan.	3402.030	170.1015	870.748	43.5374	1431,985	31.5681	0.000	0.0000
E TOTAL DISPATCHED IN THIS MONTH (D.1+D.2+D.3+D.4)	3705.610	185.2805	971.968	48.5984	1604.032	35.3609	0.000	0.0000
F LOSS (IF FOUND)								
F.O. Marine Loca	0.000	0.0000	0.000	0.0000	0.000	0.0000	0.000	0.0000
	0.000	0.0000	0.000	0.0000	0.000	0.0000	0.000	0.0000
Adjusted Loss During Month	0.000	0.0000	0.000	0.0000	0.000	0.0000	0.000	0.0000
	0.000	0.0000	0.000	0.0000	0.000	0.0000	0.000	0.0000
F.4 Transportation (Short/Excess) Loss.	56.920	2.8460	46.240	2.3120	142.880	3.1498	0.000	0.0000
G TOTAL LOSSES (F.0+F.1+F.2+F.3+	56.920	2.8460	46.240	2.3120	142.880	3.1498	0.000	0.0000
H Losses Adjusted in Reporting Mouth	56.920	2.8460	46.240	2.3120	142.880	3.1498	0.000	0.0000
I BOOK BALANCES (A+C)-(E+H)	5868.229	293.4114	427.913	21.3957	562.504	12.4004	0.000	0.0000
J FHYSICAL BALANCE (IF CONDUCTED)	5868.229	293.4114	427.913	21.3957	562.503	12.4004	0.000	0.0000
K DIFFERENCES (BETWEEN BOOK AND PHYSICAL BALANCE (I-J))	0.000	0.0000	0.000	0.0000	0.000	0.0000	0.000	0.0000
L CLOSING BALANCE	5868.229	293.4114	427.913	21.3957	562.504	12.4004	0.000	0.0000

平

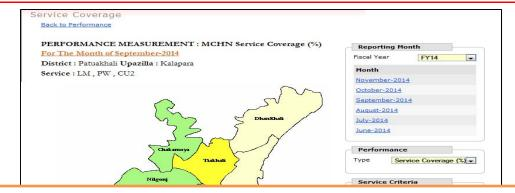
Senior Officer - Commodity Accounting & Logistics

Check for Any Differences for Losses

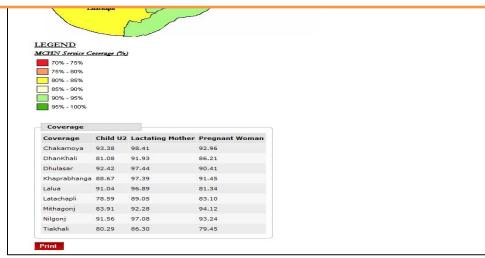
Malura By

Alamgir Hossan Patwary Deputy Manager-MIS

### rnal Control - Burn Rate Monitor



Ionitor & Control distribution burn rates through monitoring program performance geographically



### nmodity Loss & Implications



Financial liability

Lost quantity does not reach the beneficiaries

Impact over pipeline requirements

### ommendations

Have a good Commodity Monitoring & Inventory Tracking System

Have sufficient stocks of re-bagging material(s)

Treat food aid commodities as cash

Maintain loss register in satisfactory way

Report claims accurately and on a timely basis

# **THANKS**